EHS8000 Series Enclosure RUGGED, OUTDOOR, STAINLESS STEEL

Product Features

- High Reliability 316L Stainless Steel Construction
- Temperature Range from -30° to 50°C (-22° to 122°F)
- Meets IP66/IP68 and Type 6P Standards
- IK10 Mechanical Resistance, Vandal Resistance
- All Models Include Heater and Blower
- 24 VAC, Power Over Ethernet (PoE), and 230 VAC models
- Advanced Optics for Megapixel Camera Support
- Cable Entry Glands At the Rear of the Enclosure
- Integrated Cradle on Bottom of the Enclosure For Mounting or Used In Conjunction With Included Wall Mount
- Easy Access for Servicing and Installation
- Sun Shroud and EMS8000 mount included

Pelco's EHS8000 Series rugged outdoor enclosure is designed to protect camera and lens components in adverse environmental conditions. The stainless steel construction increases reliability and reduces the cost of maintenance.

The EHS8000 Series enclosure is easily installed in the field and its rugged construction and high-quality seals prevent impurities from contaminating camera and lens components.

Constructed of corrosion-resistant 316L stainless steel to IK10 and IP66 and IP68 ratings, the rugged EHS8000 Series features a mounting cradle, sled and track assembly for camera mounting for easy access to the camera and lens. Power, video, and lens control cables are routed through environmentally sealed gland fittings on the rear of the enclosure.



All EHS8000 Series enclosures come standard with heater and blower. Power input options include 24 VAC, 230 VAC and Power over Ethernet while providing 24 VAC, 12 VDC, or POE power to the camera depending on the model.

A sun shroud shields the enclosure from direct sunlight and reduces the internal temperature by approximately 6° to 10°C (10° to 15°F). The sun shroud and a wall mount bracket come standard with every unit.





TECHNICAL SPECIFICATIONS

positioning

3.00-inch diameter

0.45 in (11.4 mm)

2 x M20 compression glands

M5 screws with Torx head

in H)

Internal camera sled with adjustable

Accepts camera and lens combinations up to

22.86 x 10.16 x 7.62 cm (9-in L x 4-in W x 3.5-

High optic grade soda lime glass, 4K ready

MECHANICAL

Camera Mounting

Camera and Lens Size

Viewing Window Viewing Area Cable Entry Maximum Cable Diameters Cable Entry Holes Fastening for Front and Rear of the Enclosure

CERTIFICATIONS*

- CE
- ICES-003 (Class A)
- UL/cUL Listed
- UL/IEC 60950-22 (TBD)Meets Type 6P, IP66, and IP68 standards
- IK10 Mechanical Impact Resistance (Mechanical enclosure only, not the
- front window)
- KCC
- RCM

ELECTRICAL

Input Power	24 VAC, HPOE, or 230 VAC
Input Voltage	
HPoE	Preliminary IEEE802.3BT
24 VAC	±10%, up to 40W (without camera), up to 53W (with 13W camera), 24 VAC output to camera
230 VAC	±10%, up to 40W (without camera), up to 53W (with 13W camera), 12 VDC output to camera
Maximum Power Output	
to Camera	13W

EHS8000 ENCLOSURE WITH EMS8000 WALL MOUNT



GENERAL

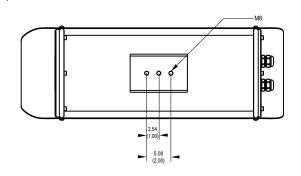
Construction	316L stainless steel			
Finish	Electropolished			
Environment	Indoor/environmental ambient temperature -30° to 50° C (-22° to 122°F)			
Unit Length				
Base	55.0 cm (21.65 in)			
Overall	65.1 cm (25.63 in)			
Weight	Unit	Shipping		
EHS8000-2-H	13.1 kg (28.9 lb	15.1 kg (33.3 lb)		
EHS8000-3-H	13.23 kg (29.2 lb)	15.23 kg (33.6 lb)		
EHS8000-P-H	13.23 kg (29.2 lb)	15.23 kg (33.6 lb)		
EMS8000	2.03 kg (4.5 lb)	2.4 kg (5.3 lb)		
EPS8000	0.85 kg (1.9 lb)	1.0 kg (2.2 lb)		

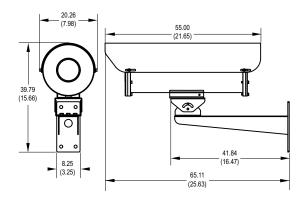
RECOMMENDED CAMERAS

Sarix[®] Enhanced Next Generation Series



VALUES IN PARENTHESES ARE INCHES; ALL OTHERS ARE CENTIMETERS.





TECHNICAL SPECIFICATIONS

MODELS

Model Number	Heater / Blower	24 VAC	230 VAC w/12 VDC to camera	HPOE input with POE output to camera
EHS8000-2-H	•	•		
EHS8000-3-H	•		•	
EHS8000-P-H	•			•

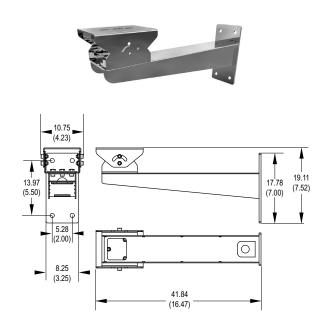
OPTIONAL ACCESSORIES

POWER SUPPLIES

Indoor/Uutdoor 24 VAC	
WCS1-4	Outdoor, 1 output, 4 A (100 VA) capacity
WCS4-20B	Outdoor, 4 outputs, 20 A (480 VA) capacity
MCS4-2B	Indoor, 4 outputs, 2 A (48 VA) capacity
MCS8-5B	Indoor, 8 outputs, 5 A (120 VA) capacity
MCS16-10	Indoor, 16 outputs, 10 A (240 VA) capacity
MCS16-10SB	Same as above except with circuit breakers
MCS16-20	Indoor, 16 outputs, 20 A (480 VA) capacity
MCS16-20SB	Same as above except with circuit breakers
Indoor PoE	
POE90U1BT	HPoE, IEEE802.3BT, midspan injector (no power cord)
POE90U1BT-US	HPoE, IEEE802.3BT, midspan injector (US
POE90U1BT-EUK	power cord) HPoE, IEEE802.3BT, midspan injector (EU/UK power cord)

Note: The "EUK" or "US" suffix indicates a European or US power cord.

EMS8000 Wall Mount



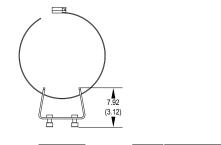
OPTIONAL MOUNTS

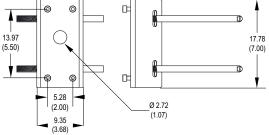
EMS8000	
EPS8000	

Wall mount Pole mount bracket

EPS8000 Pole Mount Bracket







Pelco by Schneider Electric

625 W. Alluvial, Fresno, California 93711 United States USA & Canada Tel (800) 289-9100 Fax (800) 289-9150 International Tel +1 (559) 292-1981 Fax +1 (559) 348-1120 www.pelco.com www.pelco.com/community Pelco, the Pelco logo, and other trademarks associated with Pelco products referred to in this publication are trademarks of Pelco, Inc. or its affiliates. ONVIF and the ONVIF logo are trademarks of ONVIF Inc. All other product names and services are the property of their respective companies. Product specifications and availability are subject to change without notice. ©Copyright 2018, Pelco, Inc. All rights reserved.