# Professional Series LSN PIR Motion Detectors with Anti-mask

www.boschsecurity.com





- ► 16 m x 21 m (50 ft x 70 ft) standard coverage; 8 m x 10 m (25 ft x 33 ft) selectable short range coverage
- ► Sensor data fusion technology
- MANTIS anti-mask
- ► Active white light suppression
- ▶ Dynamic temperature compensation

The ISP-PPR1-WA16x Professional Series PIR LSN Detectors with Anti-mask are two-wire bus units for commercial indoor applications with the Bosch Local Security Network (LSN). Each detector sends alarm, trouble, tamper, or anti-mask signals through serial communication on the LSN bus. With LSN, there can be a short or open at any point in the loop and all devices still function. The LSN technology supports flexible structures, efficient programming, and high current levels.

MANTIS anti-mask technology makes obscuring the detector view nearly impossible for intruders. Sensor data fusion technology ensures that alarm conditions are based on precise information. The powerful combination of unique features in the Professional Series delivers superior catch performance and virtually eliminates false alarms.

The self-locking two-piece enclosure, built-in bubble level, flexible mounting height, and three optional mounting brackets simplify installation and reduce service time.

# **System overview**

# LSN Technology

This detector is a two-wire unit for use with the Bosch Local Security Network system (LSN and LSN Improved). It communicates alarm, trouble or tamper conditions through serial communication on the LSN bus.

The detectors send the following condition signals through LSN serial communication:

- · Alarm, anti-mask, tamper, or trouble
- · Remote self test response

The control panel sends the following condition or status commands through LSN serial communication to the detector:

- · Device reset
- Armed/disarmed status
- Alarm, anti-mask, tamper, and trouble signals\*
- · LED controls for alarm, anti-mask, and trouble
- · Anti-mask on/off
- · Field selectable coverage range
- · Remote self test

\*The control panel can put the signals into latch or real time mode.

## **Functions**

#### Sensor Data Fusion Technology

Sensor data fusion technology is a unique feature that uses a sophisticated software algorithm to gather signals from multiple sensors: two pyroelectric sensors, a room temperature sensor, and a white light level sensor. The microcontroller analyzes and compares the sensor data to make the most intelligent alarm decisions in the security industry.

## Microwave Assist Technology

Microwave assist technology provides additional input into the sensor data fusion signal processing algorithm to improve alarm decisions when PIR signals are similar to false alarm sources.

## **Tri-focus Optics Technology**

Tri-focus optics technology uses optics with three specific focal lengths: long-range coverage, middle-range coverage, and short-range coverage. The detector applies the three focal lengths to 86 detection zones, which combine to make 11 solid curtains of detection. Tri-focus optics technology also includes two pyroelectric sensors, which deliver twice the standard optical gain. The sensors process multiple signals to deliver precise performance virtually free of false alarms.

# **MANTIS Anti-mask Technology**

MANTIS (Multi-point Anti-mask with Integrated Spray detection) uses patented prism lenses and active infrared detection to provide industry-leading protection against all known forms of attack. MANTIS complies with the latest worldwide regulatory standards for detecting objects covering or placed in front of the detector. MANTIS is sensitive to materials regardless of texture or color, including fabric, paper, metal, plastic, tape, and spray. When MANTIS identifies a masking material, the detector sends an anti-mask signal to the control panel through serial communication on the LSN bus. Installers can disable or enable the anti-mask feature. This task is performed at the control panel.

# **Active White Light Suppression**

An internal light sensor measures the level of light intensity directed at the face of the detector. Sensor data fusion technology uses this information to eliminate false alarms from bright light sources.

#### **Available Coverage**

The standard coverage is 16 m x 21 m (50 ft x 70 ft). Installers can select short range coverage of 8 m x 10 m (25 ft x 33 ft) at the control panel (serial communication from control panel to detector over the LSN bus).

#### **Dynamic Temperature Compensation**

The detector automatically adjusts PIR sensitivity to identify human intruders at critical temperatures. Dynamic temperature compensation detects human

body heat accurately, avoids false alarms, and delivers consistent catch performance at all operating temperatures.

# **Cover and Wall Tamper Switch**

When an intruder removes the cover or attempts to separate the detector from the wall, a normally closed contact opens causing the detector to send a tamper message to the control panel.

## **Remote Walk Test LED**

Users can enter a command through a keypad, a control center, or programming software to remotely enable or disable the walk test LED.

# **Draft, Insect, and Small Animal Immunity**

The sealed optic chamber provides immunity to drafts and insects, reducing false alarms. Small animal immunity reduces false alarms caused by animals less than 4.5 kg (10 lb), such as rodents.

#### **Remote Self Test**

When the control panel sends a remote self test message to the detector, the detector tests its detection systems. If any system fails, the detector sends a self test fail message to the control panel. If all systems pass, the detector sends a self test pass message to the control panel. If the system is configured for local LED control, the alarm LED activates for four seconds following a successful test or flashes after a failed test.

## Flexible Topologies

Each detector can be added to flexible LSN structures such as loops, stubs, T-tap, tee-offs, and mixed. Short circuit isolators in each detector increase system integrity and cost savings. If a short occurs in the loop, all the devices continue to function.

# Flexible Addressing and Programming Options

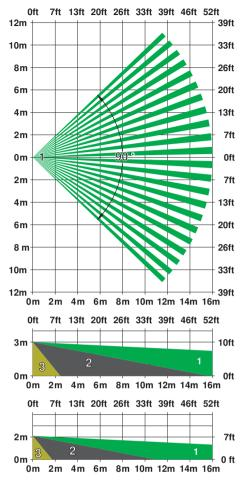
Installers can use rotary switches to set addresses or program-specific options on the detectors. Using the control panel, installers can centrally program all device configurations. Additionally, all the detectors on the loop are automatically identified and shown on the control panel. The loop can be expanded and new detectors can be added without new programming.

# **Certifications and approvals**

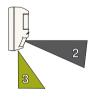
Region	Regulatory compliance/quality marks	
Germany	VdS	G109036 [ISP-PPR1-WA16KV]
Russia	GOST	EAC

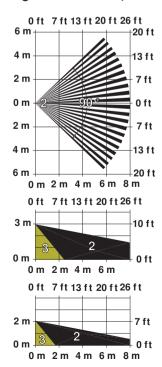
# Installation/configuration notes





# Long-range Coverage 16 m x 21 m (50 ft x 70 ft)





# Selectable Short-range Coverage 8 m x 10 m (25 ft x 33 ft)

# Mounting

The recommended mounting height is 2 m to 3 m (7 ft to 10 ft) with no adjustments required. Mount the motion detector level, both horizontally and vertically.

Mounting options:

- On a flat wall (surface, semi-flush), with the optional B335-3 Swiveling low-profile mount, or with the optional B328 Gimbal-mount Bracket
- In a corner (the junction of two perpendicular walls)
- On the ceiling with the optional B338 Universal Ceiling-mount Bracket

#### **Wiring Considerations**

Recommended wire size is 0.2 mm<sup>2</sup> to 1 mm<sup>2</sup> (26 AWG to 16 AWG).

# **Technical specifications**

#### **Electrical**

Power F	Requi	ireme	nts
---------	-------	-------	-----

LSN Voltage Range:	9 VDC to 28 VDC
LSN Current Consumption:	< 5 mA (MAP power index 27)
Outputs:	Serial communications over LSN bus

## Mechanical

# **Enclosure Design**

Color:	White
Dimensions:	127 mm x 69 mm x 58 mm (5 in. x 2.75 in. x 2.25 in.)
Material:	High-impact ABS plastic

# Indicators

Alarm Indicator:	Blue alarm LED
------------------	----------------

# **Environmental**

Relative Humidity:	0 to 95%, non-condensing
Temperature (Operating and Storage):	-25°C to +55°C (-13°F to +130°F) For UL Certificated installations, 0°C to $+49$ °C (+32°F to +120°F)
Protection Rating:	IK04 (EN 50102)

# **Ordering information**

**ISP-PPR1-WA16G Motion detector anti-mask, 16m, LSN** Provides PIR, 16 m x 21 m (50 ft x 70 ft) coverage with anti-mask and LSN bus interface. 10.525 GHz frequency.

Order number ISP-PPR1-WA16G

# ISP-PPR1-WA16KV Detector, anti-mask, 16m, LSN, 9.35GHz

Provides PIR, 16 m x 21 m (50 ft x 70 ft) coverage with anti-mask and LSN bus interface. For use in Germany, Austria, and Switzerland. VdS Class C; 9.35 GHz frequency.

Order number ISP-PPR1-WA16KV

#### ISP-PPR1-WA16H Pro Ser w/Anti-Mask, LSNi-10.588

10.588 GHz frequency. For use in France and the United Kingdom.

Order number ISP-PPR1-WA16H

# ISP-PPR1-WA16K Pro Series w/Anti-Mask, LSNi 9.35

9.35 GHz frequency

Order number ISP-PPR1-WA16K

#### Accessories

# **B328 Mounting bracket, gimbal**

Mounts on a single-gang box and allows rotation of a detector. Wires are hidden inside.

Order number B328

# B335-3 Mounting bracket, swivel, low profile

Swiveling, low-profile, universal bracket for wall mounting. The vertical swivel range is +10° to -20°, while the horizontal swivel range is ±25°.

Order number B335-3

## B338 Mounting bracket, ceiling, universal

Swiveling universal bracket for ceiling mounting. The vertical swivel range is +7° to -16°, while the horizontal swivel range is ±45°.

Order number B338

# Represented by:

Europe, Middle East, Africa: Bosch Security Systems B.V. P.O. Box 80002 5600 JB Eindhoven, The Netherlands Phone: + 31 40 2577 284 emea.securitysystems@bosch.com emea.boschsecurity.com Germany: Bosch Sicherheitssysteme GmbH Robert-Bosch-Ring 5 85630 Grasbrunn Germany www.boschsecurity.com

#### North America:

Bosch Security Systems, Inc. 130 Perinton Parkway Fairport, New York, 14450, USA Phone: +1 800 289 0096 Fax: +1 585 223 9180 onlinehelp@us.bosch.com www.boschsecurity.us

#### Asia-Pacific:

Robert Bosch (SEA) Pte Ltd, Security Systems 11 Bishan Street 21 Singapore 573943 Phone: +65 6571 2808 Fax: +65 6571 2699 apr.securitysystems@bosch.com www.boschsecurity.asia